



Vaccines

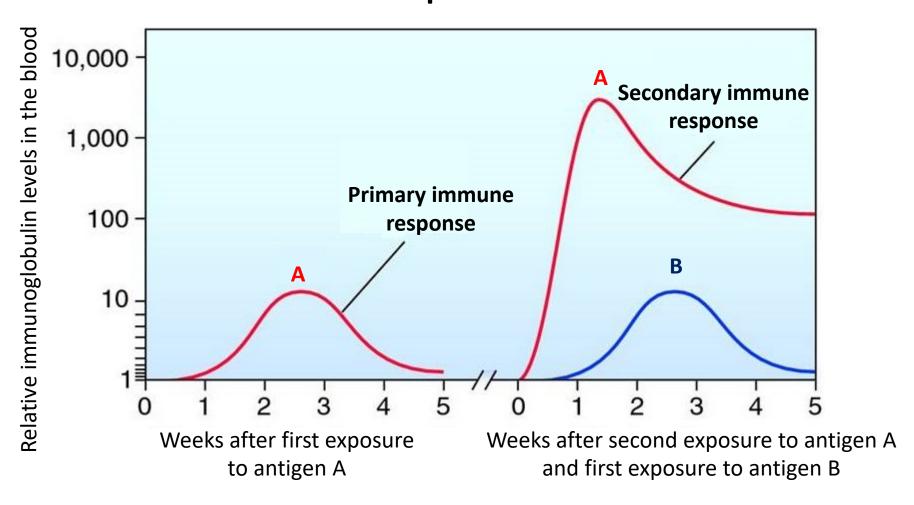
Basic Immunology

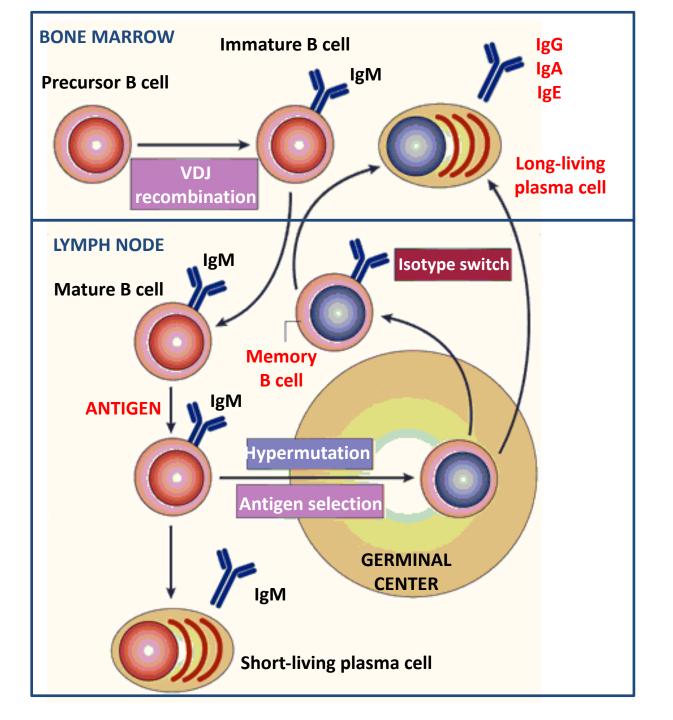
University of Pécs, Clinical Center

Department of Immunology and Biotechnology

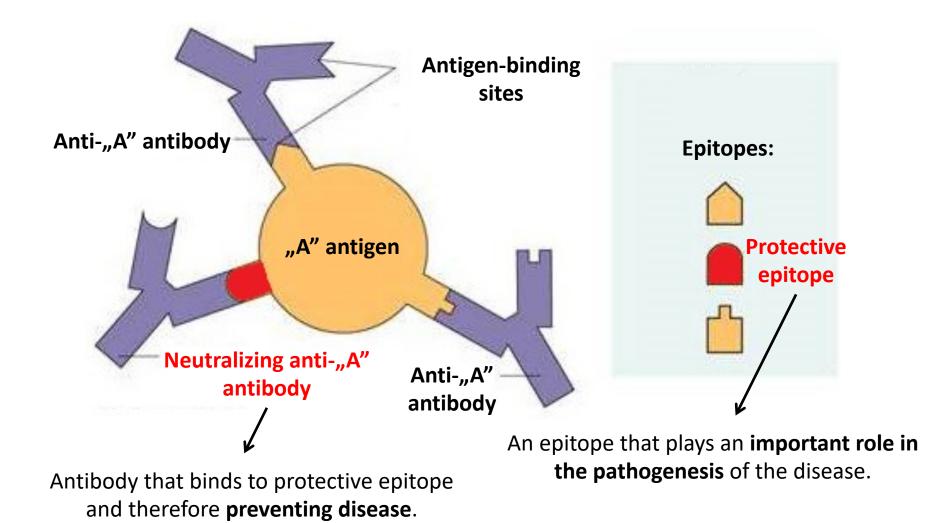
Pécs, 2023.

Primary and secondary immune response





Neutralizing antibodies



Passive and active immunity

Natural active



Acquiring an infection

Immunological memory

Natural passive



Breastfeeding: maternal antibodies temporarily protect the baby

Artificial active



Vaccine (active immunization with an antigen)

Immunological memory

Artificial passive

Antiserums (passive immunization with antibodies)

Quick but only temporary protection

Passive immunization

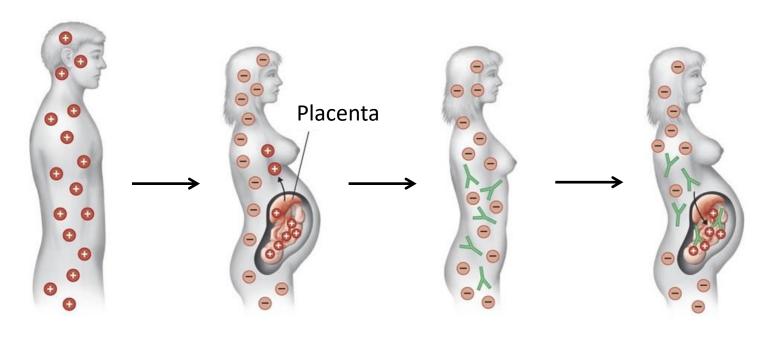
- Antibodies against a specific antigen are administered. → Quick neutralization of the pathogen/toxin that already entered the body → Rapid, but only temporary protection. E.g.:
 - Anti-Rh(D) immunoglobulin: (RhIG) Prevention of Rh alloimmunization in pregnancy^[1,2.]
 - Tetanus antitoxin (neutralizing tetanus toxin^[3.])
 - Anti-HBsAg immunoglobulin (HBIG, against a certain antigen of HBV^[4.])
 - Immunoglobulins against venoms (e.g. the venoms of snakes, scorpions, spiders, so-called "antivenoms"^[5,6.])
 - Immunoglobulins against Lyssavirus (pl. HRIG = Human Rabies Immunoglobulin^[7.])



Animal-derived diphtheria antitoxin from 1895.

• Many of the above mentioned antibodies (especially the antivenoms) **originate from animals.** (humans are not immunized with snake venoms...) These are foreign proteins for the human immune system and can have serious side-effects but in many cases they still **make the difference between life and death**.^[8.]

Rh alloimmunization



Anti-Rh antibody

Rh+ father First Rh+ pregnancy **Immunization of mother** of Rh- mother

The blood of the mother and the fetus **do not mix** during pregnancy!

During delivery some of **newborn's blood** will inevitably **enter the mother**.

Second Rhpregnancy

Anti-Rh IgG crosses the placenta and causes hemolysis!

Prevention of Rh alloimmunization



Human anti-Rh(D) immunoglobulin

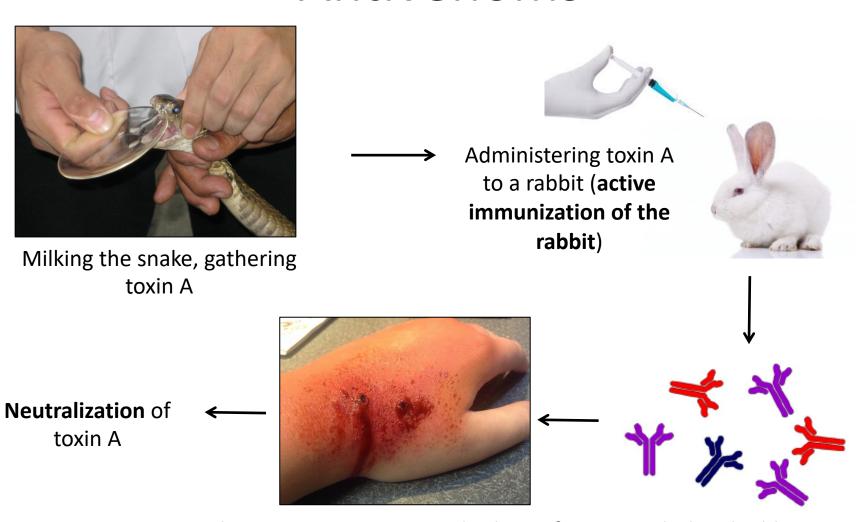
The Rh- mother is treated with **anti-Rh(D) antibodies** (RhIG) after delivery.

The antibody is thought to **eliminate all the Rh+ erythrocytes** that have entered the mother.

It prevents the recognition of Rh+ erythrocytes by the mother's immune system.

If the Rh- mother has another Rh+ fetus, there won't be any anti-Rh antibodies that cross the placenta and do harm to the baby.

Antivenoms



Administering anti-A antibodies after snakebite (passive immunization of the human)

Polyclonal rabbit anti-A antibodies

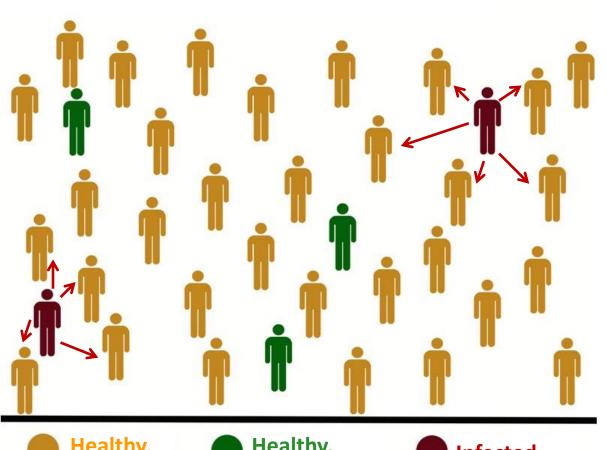
Active immunization

- Administration of an antigen in order to provoke an immune response against the antigen.
- In case of research animals:
 - Production of antibodies (e.g. hybridoma technique, antivenoms)
 - Triggering autoimmunity (e.g. human cartilage proteoglycan-induced arthritis in mice) for the modelling of human autoimmune disorders
- In case of people:
 - To develop a long-lasting immunological memory against a pathogen or a toxin
- Adjuvants → Immune response ↑^[9.]
- Herd immunity: Non-immunized are also protected.[10.]
- First vaccine: **Edward Jenner** vaccinated people with cowpox to prevent smallpox. vacca = cow in Latin

Vaccination

Edward Jenner (1749-1823)

Herd immunity I.



A large percentage of the population is vaccinated.

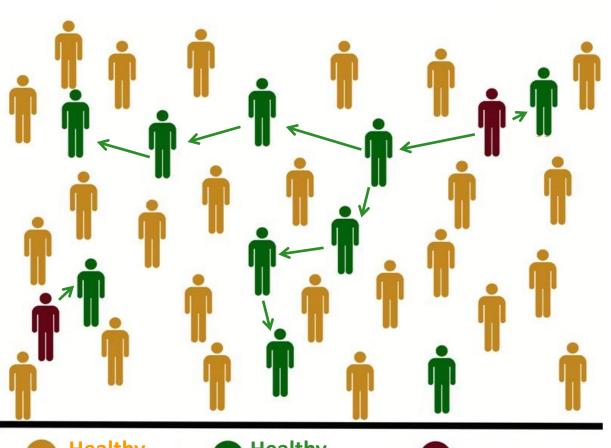
The **infection cannot spread** in the population and even the unvaccinated people are protected.

Healthy, vaccinated

Healthy, unvaccinated

Infected

Herd immunity II.



A relaitvely large percentage of the population is unvaccinated.

The infection can spread in the population.

Healthy, vaccinated

Healthy, unvaccinated

Infected

Side effects of vaccines I.

Vaccines can have **side effects**. The safety of vaccines is of uttermost importance because **vaccines are administered to healthy individuals**.

- Vaccine reaction → Frequent, usually mild, NOT PATHOLOGICAL! E.g.:
 - Erythema or swelling, mild pain at the site of injection
 - Low fever, malaise
- Complication → Unpredictable side effect and reactions, PATHOLOGICAL! E.g.:
 - Anaphylaxis^[11.] (hypersensitivity to certain components of the vaccine)
 - Ulcer or abscess at the site of injection^[12.] (e.g. contaminated vaccine or improper administration)
 - Triggering autoimmunity (e.g. Guillain-Barré syndrome after flu vaccines^[13.])

Side effects II.





Skin rash (urticaria) throughout the entire body Nonsuppurative inflammation of the axillary after MMR vaccination (hypersensitivity^[14.]) lymph nodes after BCG vaccination^[15.]

Both of these are **complications**!

Types of vaccines

- 1. Live, attenuated vaccine: contains live and attenuated (= weakened) pathogens
- **2. Inactivated** vaccine: contains **dead** pathogens
- 3. Subunit vaccine: contains only certain antigens of the pathogen
- 4. Toxoid vaccine: contains inactivated toxin
- Conjugated vaccine: contains a T-independent antigen (polysaccharide) conjugated to a carrier toxoid
- **6. DNA/RNA** vaccine: contains the DNA/RNA that encodes the antigen of the pathogen
- **7. Recombinant vector** vaccine: attenuated **viral vectors** are used to deliver the genes encoding the pathogen's antigen
- **8.** Tumor vaccines (vaccines used to treat cancer, most of them are experimental)

Live, attenuated vaccines

- Contain living pathogens with a limited potential to replicate in the host. [16.]
- Viruses are attenuated by growing them in cells in which they do not replicate well. (Serial passage). They will slowly adapt to the new environment gradualy losing their virulence to their original host in the meantime.

Advantages:

The usage of live organisms mimics the course of natural infections the best, it triggers both the humoral and cellular immune response and leads to long-lasting protection. (Fewer booster shots are necessary.)

Disadvantages:

- The pathogen might regain its virulence after vaccination. → The vaccine itself can cause the very same disease it should prevent.
- Cannot be given to immunocompromised patients.
- Needs to be refrigerated → Logistical difficulties.
- Bacteria are hard to attenuate as thy are more complex organisms than viruses.

Examples for live, attenuated vaccines

Viral:

- MMR (Measles Mumps Rubella combined vaccine) → Protects against all three
- LAIV^[17.] (live attenuated influenza vaccine) \rightarrow One form of seasonal flu vaccine used as a nasal spray
- Varicella vaccine → Against Varicella
- OPV (oral polio vaccine, Sabin vaccine) → Oral vaccine against Poliomyelitis
- Rotavirus vaccine^[18.] → Oral vaccine against rotavirus (causes diarrhea in infants)
- Rabies vaccine^[19.] (for the preventive vaccination of animals) \rightarrow Against rabies
- Smallpox vaccines^[20.] (no longer used, see later)

Bacterial:

- BCG (Bacillus Calmette–Guérin vaccine) → Against tuberculosis
- Ty21a^[21.] → Against Typhoid fever (Contains attenuated Salmonella typhi Ty2 strain, given orally)

MMR



Measles



Mumps (Epidemic parotitis)



Rubella



- No specific therapy against any of them!
- All three can have serious complications.



The MMR scandal

- February of 1998: Andrew Wakefield and his colleagues publish an article in the Lancet (one of the leading journals in medicine) about the possibility of **MMR to cause autism**.^[22.]
- MMR vaccination at that time was compulsory in many countries (including Hungary).

SCANDAL

- Between 2002 and 2003 more and more studies denied Wakefield's claim as they did not find a correlation between autism and the MMR vaccine^[23.], many regulators and organizations (including the American CDC) declared that **there was no correlation**.
- 2004: A reporter at the Sunday Times identified undisclosed **financial conflict of interest** on Wakefield's part and it was found out that Wakefield also **falsified data** in his research.^[24,25,26.]
- Ten of the twelve co-authors retracted the article in 2004, and the article was fully retracted by Lancet in 2010.^[27.]
- Wakefield was struck off the UK medical register by the GMC in 2010.^[28.]



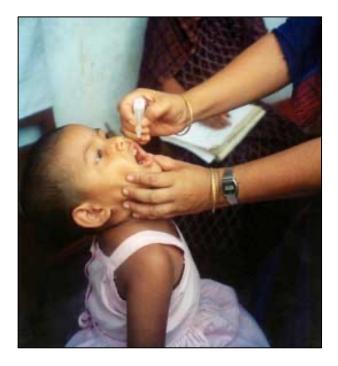
Dr. Andrew Wakefield in front of the GMC headquarters shortly after losing his medical registration in 2010.

"Possibly the most damaging medical hoax of the last 100 years[29.]"

EFFECT: A GENERAL DISTRUST IN WESTERN MEDICINE, RISE OF ANTI-VACCINATION MOVEMENTS

OPV

- Administered orally, contains live, attenuated poliovirus.
- Only used in countries where poliovirus is still endemic, most countries use IPV instead. (see later)
- Advantage: Triggers a strong response, especially effective in mucosal defense. (poliomyelitis is characterized by fecal-oral transmission)



A girl receives OPV.

Main risk: Virulent reversion

Vaccine-induced poliomyelitis

VDPV (Vaccine-derived polio virus): Poliovirus that regained its virulence.^[30.]

WHO: Almost **3 billion children** have been vaccinated with OPV since **2000** worldwide which **prevented 13 million cases**. During this period **760 vaccine-induced poliomyelitis** cases were registered.^[31.]

Poliomyelitis





BCG



Scar at the site of BCG vaccination.

- Contains attenuated *Mycobacterium bovis* bacteria.
 - Used for the prevention of severe tuberculosis and the complications of TB.
 - Also used to treat bladder cancer (injected into the lumen of the bladder).^[32.]
- Administered intradermally, leaves a scar.
- **Efficacy is variable** and somewhat controversial.^[33,34,35.]
- Not compulsory in many countries. (had been in the UK till 2005, but the USA never introduced it) In Hungary it is compulsory.
- WHO recommendation: Every infant should be vaccinated in places where TB is endemic to prevent miliary tuberculosis and TB meningitis. [36.]
- Provides some protection against **Leprosy** as well.^[37.]

Inactivated vaccines

- Contain dead pathogens. (viruses are inactivated by heat or with the use of formaldehyde)
- Advantages:
 - More safe than attenuated vaccines
 - Can be stored and transported more easily
- Disadvantages:
 - Trigger a weaker immune response than attenuated vaccines
 - Repeated booster shots are usually necessary
- Examples:
 - IPV (inactivated polio vaccine) → Against poliomyelitis
 - Seasonal flu vaccines → Contain 3 or 4 inactivated influenza strains

IPV

- Contains poliovirus inactivated with formaldehyde. [38.]
- Provides a weaker immunity compared with OPV, especially for mucosal immunity.
- No risk of vaccine-induced poliomyelitis.
- Administered as an intramuscular injection, booster shots are necessary.
- More expensive than the OPV.
- Insufficient protection in countries where poliovirus is endemic but it the preferred polio vaccine in most countries. In Hungary it is compulsory.
- Can be combined with other vaccines such as:
 - DTaP = Diphtheria-Tetanus-acellular Pertussis vaccine
 - Hib= <u>H</u>aemophilus <u>i</u>nfluenzae <u>B</u> vaccine

Pentacel[®], the combined vaccine of the French Sanofi Pasteur[®]:

DTaP + IPV + Hib combined vaccine^[39.]



Seasonal flu

- Influenza ≠ Common cold! (see in the clinical phase of your studies)
- Seasonal flu epidemics occur annually during the cold half of the year.
- 250-500 thousand deaths each year.
- Groups at risk^[40.] (Should receive vaccination according to the WHO):
 - Pregnant women
 - 0,5-5 year old infants
 - ≥65 years old, elderly
 - People with chronic diseases
 - HEALTHCARE WORKERS



Ad of the American CDC.



Seasonal flu vaccines

- Influenza viruses **constantly change their antigens**. (due to mutations and antigenic shift → see the 10th practice)
- Tri- or quadrivalent vaccine (contain 3 or 4 strains of influenza viruses)
 - H1N1 subtypeH3N2 subtypeType A influenza
 - 1 or 2 strains of type B influenza
- The specific strains of influenza viruses are selected each year by the estimation of the WHO.

It is possible that other strains will circulate in the population.

LIMITED PROTECTION

The quadrivalent Fluzone® 2015/16 flu vaccine of Sanofi Pasteur®.

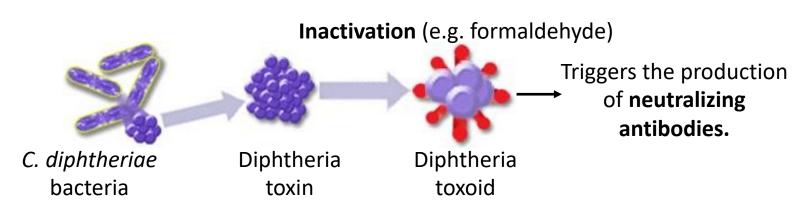
Subunit and toxoid vaccines

SUBUNIT VACCINES

- Only contain specific antigens of the pathogen and not the entire organism.
- More safe, even compared to inactivated vaccines.
- Possible ways of production:
 - Culturing of the microbe and isolating the antigens
 - **Recombinant subunit vaccine:** produced in genetically altered yeast

TOXOID VACCINES:

- Contain inactivated toxins. (so called toxoid)
- Toxoid are immunogenic but are no longer toxic.
- Effective against diseases caused by secreted toxins.



DTaP

- Combined vaccine, DTaP = <u>Diphtheria</u>, <u>Tetanus</u>, <u>a</u>cellular <u>P</u>ertussis
- Contains diphtheria and tetanus toxoids and some selected antigens of *Bordetella pertussis* (subunit vaccine).
- Can be combined with other vaccines, usually with IPV and Hib (Haemophilus influenzae B). The DTaP+IPV+Hib vaccine is compulsory in Hungary.



Infanrix[®], the combined vaccine of GlaxoSmithKline[®]:

DTaP+IPV+Hib combined vaccine



Daptacel® of Sanofi Pasteur®: DTaP





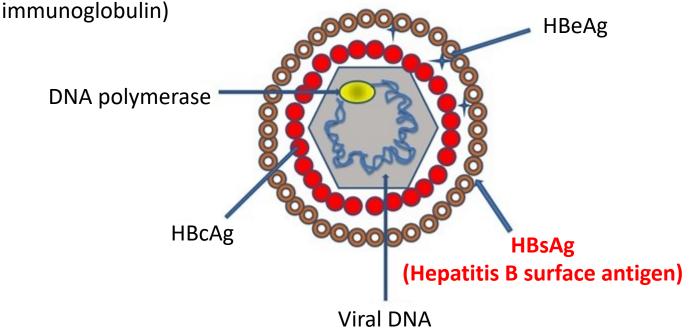


Diphtheria Tetanus

HBV vaccine

- Contains the surface antigen (HBsAg) of hepatitis B virus (HBV).
- Recombinant subunit vaccine, the viral antigen is produced in yeast.^[39.]
- Needs to be administered multiple times, the produced **anti-HBsAg antibodies** provide protection against the infection. → Long-term protection is variable but the **antibody levels can be measured**.
- It is compulsory in Hungary.
- Can be combined with other vaccines^[42,43.], e.g. DTaP+IPV+Hib+Hep B.

Passive immunization can be used after HBV exposure. (HBIG= hepatitis B immunoglobulin)



HPV vaccine

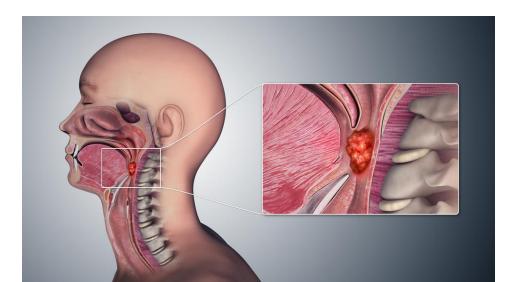
- Recombinant subunit vaccine, contains the antigens of some selected strains of HPV.
 Not compulsory in Hungary.^[44.]
- Three vaccines have been approved^[45.]:
 - Cervarix[®]: against **HPV-16** and **18** (bivalent)
 - Gardasil[®]: against HPV-16, 18 and 6, 11 (quadrivalent)
 - Gardasil 9[®]: against 9 different strains of HPV (for both men and women)
- HPV-16 and 18: Cause **70% of cervical cancer**, 80% of anal cancer and 60% of vaginal cancer.^[46.]
- HPV-6 and 11: Cause 90% of genital warts.
- WHO: Young, 9-13 year old girls should be vaccinated before sexual activity. [45.]





HPV-related oropharyngeal cancer

- OPCs include those found in the soft palate, base of tongue, lingual and palatine tonsils, and surrounding tissues
- Increase in a subset of OPC linked to human papillomavirus (HPV)
- Cryptic epithelium overlying the tonsils and tongue base acts as a reservoir for the virus, providing access to its basal layer for viral replication.
- Overwhelming majority of HPV-related OPC cases are caused by HPV16
- American Academy of Pediatrics: 15.5% of the pediatricians polled were not aware
 of the link between OPC and HPV, and less than half knew that HPV-related OPC
 incidence was increasing





Conjugated vaccines

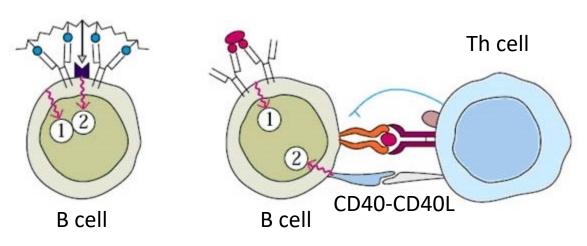
- Many encapsulated bacteria have polysaccharides in their capsules.
 - Haemophilus influenzae
 - Neisseria meningitidis
 - Streptococcus pneumoniae

Cause suppurative inflammations (mainly in children and people who underwent splenectomy)

- Polysaccharide = T-independent antigen: T cells are not activated by them:
 - Produced antibodies are of low affinity and usually IgM isotype.
- Children are at higher risk.
- Solution: conjugation of polysaccharides to protein carriers.^[48.]

T-independent:

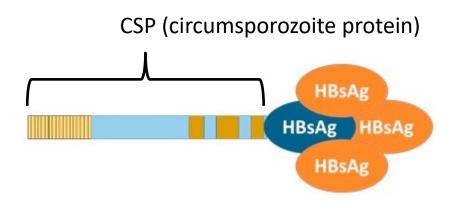
T-dependent:



Novel vaccines I.

RTS,S (Mosquirix®)

- The first anti-parasite vaccine against malaria that was approved in the EU in 2015.
- Efficacy is **25-50** % in children.^[49.]
- It is a recombinant subunit vaccine:
 - Liposome-based adjuvant
 - Recombinant fusion protein: Some epitopes of P. falciparum's CSP + HBsAg

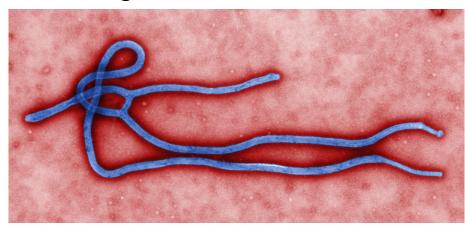




News report about the European approval of Mosquirix® on CNN.

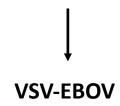
Novel vaccines II.

Vaccines against Ebola:

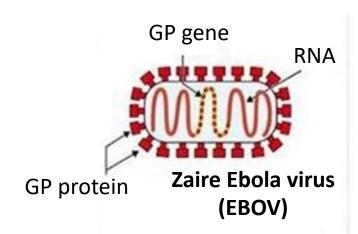


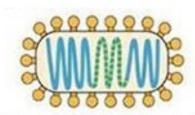
Ebola virus (Transmission electron microscopy)

- West African Ebola epidemic in 2014→ general panic, Ebola related research accelerated
- Several Ebola vaccines were developed, one was tested in a phase III. clinical trial with almost a 100% efficacy^[50.]:

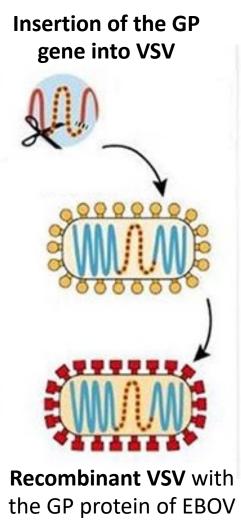


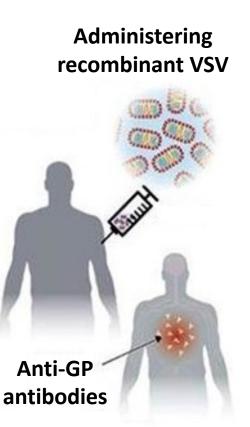
VSV-EBOV vaccine



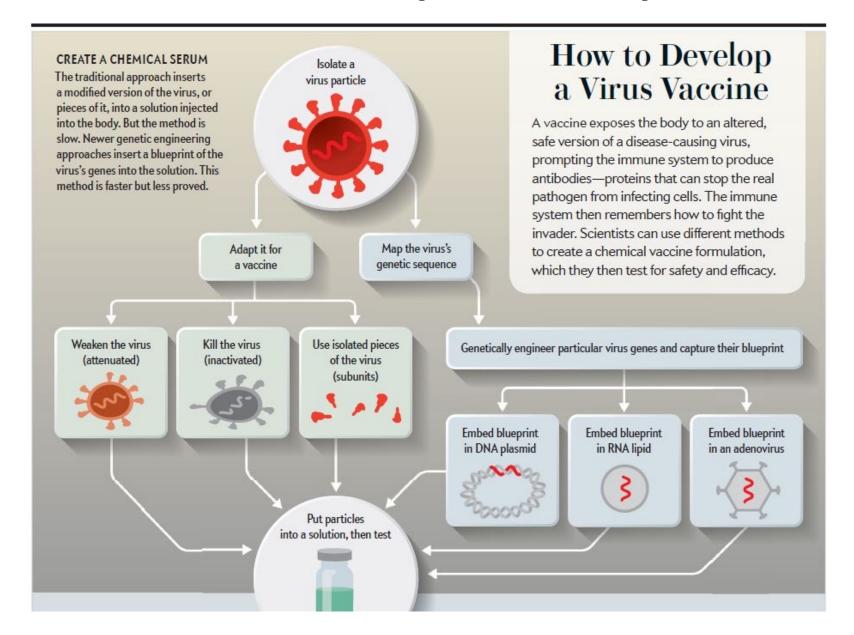


Vesicular stomatitis virus (VSV, not a human pathogen)

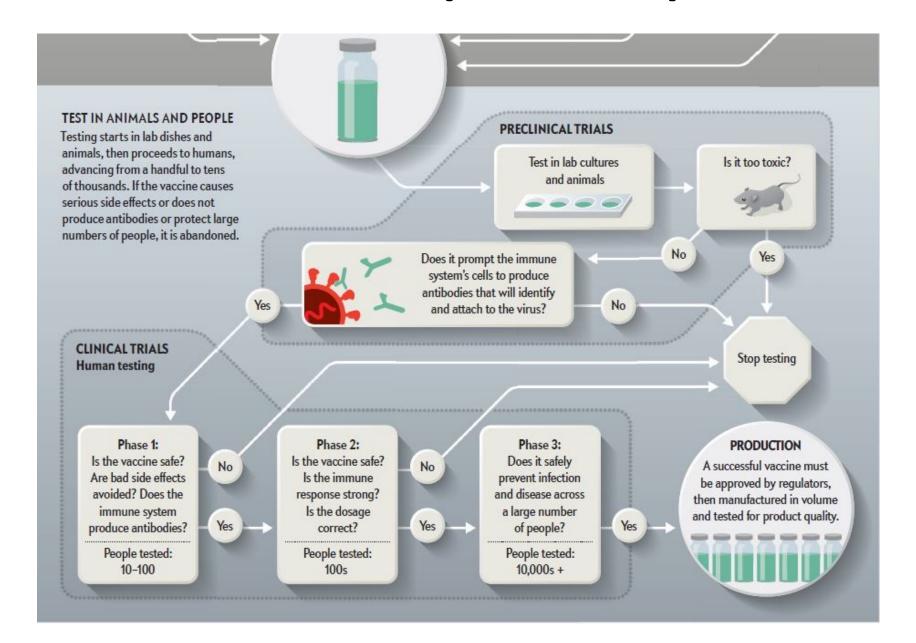




Vaccine development steps 1.



Vaccine development steps 2.



Significance of vaccines

Life expectancy at birth in the world^[51,52.]:

 $1900 \rightarrow 31$ years (under 50 even in developed countries)

 $1950 \rightarrow 48$ years

 $2013 \rightarrow 71$ years (reached 80 in some countries)

Causes:

- Overall improvement of life conditions (e.g. hygiene)
- Decreased numbers of wars
- Medicine contributed in 2 major ways:
 - Introduction of antibiotics
 - Effective vaccination programs



Smallpox (variola vera)

Smallpox, which still caused 15 million infections and 2 million deaths worldwide in 1967 was **officially declared eradicated** by the WHO in 1979.^[53.]

Some notable cases in the past



December of 2014.: Measles outbreak in the American Disneyland with 189 patient, most of them did not receive vaccination against Measles.^[54.]

First Case of Diphtheria in Spain Since 1986
After Parents Shun Vaccination



June of 2015.: A 6 year old boy died of Diphtheria in Spain where this disease haven't been encountered since 1986. The parents did not allow the child to receive vaccination as an infant. [55.]

Children paralysed in Ukraine polio outbreak

By James Gallagher Health editor, BBC News website

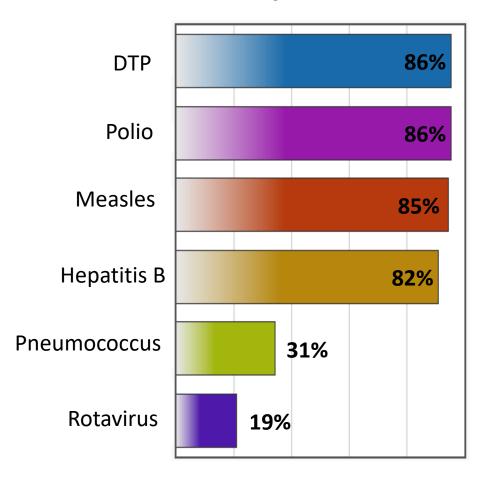
© 2 September 2015 | Health

Poliovirus showed up in Europe again after 5 years.^[56.]




Achievements of the WHO

Global immunization coverage in 2014^[57.]:



Goals of the Global Vaccine Action Plan:

- >90% coverage
- ERADICATION OF POLIO



Thank you for your attention!





Emil Adolf von Behring

Was awarded the 1901 Nobel Prize in Physiology and Medicine: For his work on serum therapy, especially its application against diphtheria.^[58.]





Max Theiler

Was awarded the 1951 Nobel Prize in Physiology and Medicine: For his discoveries concerning yellow fever and how to combat it.^[59.]

References 1.

- 1. Moise KJ¹: **Red blood cell alloimmunization in pregnancy.** *Semin Hematol.* 2005 Jul;42(3):169-78.
- 2. McBain RD¹, Crowther CA, Middleton P: **Anti-D administration in pregnancy for preventing Rhesus alloimmunisation.** *Cochrane Database Syst Rev.* 2015 Sep 3;9:CD000020.
- 3. Rodrigo C, Fernando D, Rajapakse S: **Pharmacological management of tetanus: an evidence-based review.** *Crit Care.* 2014 Mar 26;18(2):217. doi: 10.1186/cc13797.
- 4. Nelson NP¹, Jamieson DJ², Murphy TV: **Prevention of Perinatal Hepatitis B Virus Transmission.** *J Pediatric Infect Dis Soc.* 2014 Sep;3(Suppl 1):S7-S12.
- 5. Gutiérrez JM¹, et al.: **Antivenoms for snakebite envenomings.** *Inflamm Allergy Drug Targets.* 2011 Oct;10(5):369-80.
- 6. WHO: **Snake antivenom guideline** (PDF-ben, http://www.who.int/bloodproducts/snake_antivenoms/SnakeAntivenomGuideline.pdf)
- 7. Both L¹, et al.: **Passive immunity in the prevention of rabies.** *Lancet Infect Dis.* 2012 May;12(5):397-407. doi: 10.1016/S1473-3099(11)70340-1.
- 8. León G¹, et al.: **Pathogenic mechanisms underlying adverse reactions induced by intravenous administration of snake antivenoms.** *Toxicon*. 2013 Dec 15;76:63-76. doi: 10.1016/j.toxicon.2013.09.010. Epub 2013 Sep 20.
- 9. Reed SG¹, Orr MT, Fox CB: **Key roles of adjuvants in modern vaccines.** *Nat Med.* 2013 Dec;19(12):1597-608. doi: 10.1038/nm.3409. Epub 2013 Dec 5.
- 10. Rashid H¹, Khandaker G, Booy R: **Vaccination and herd immunity: what more do we know?** *Curr Opin Infect Dis.* 2012 Jun;25(3):243-9. doi: 10.1097/QCO.0b013e328352f727.
- 11. Chung EH¹: **Vaccine allergies.** Clin Exp Vaccine Res. 2014 Jan;3(1):50-7. doi: 10.7774/cevr.2014.3.1.50. Epub 2013 Dec 18.
- 12. Banu A¹, Loganathan E²: **Inadvertent Intramuscular Administration of High Dose Bacillus Calmette Guerin Vaccine in a Pre-term Infant.** *J Family Med Prim Care.* 2013 Jan;2(1):95-7. doi: 10.4103/2249-4863.109967.

References 2.

- 13. Martín Arias LH¹, et al.: **Guillain-Barré syndrome and influenza vaccines: A meta-analysis.** *Vaccine.* 2015 Jul 17;33(31):3773-8. doi: 10.1016/j.vaccine.2015.05.013. Epub 2015 May 18.
- 14. Rosenblatt AE¹, Stein SL²: **Cutaneous reactions to vaccinations.** Clin Dermatol. 2015 May-Jun;33(3):327-32. doi: 10.1016/j.clindermatol.2014.12.009. Epub 2014 Dec 8.
- 15. Venkataraman A¹, et al.: **Management and outcome of Bacille Calmette-Guérin vaccine adverse reactions.** *Vaccine.* 2015 Oct 5;33(41):5470-4. doi: 10.1016/j.vaccine.2015.07.103. Epub 2015 Aug 12.
- 16. Minor PD¹: Live attenuated vaccines: Historical successes and current challenges. *Virology.* 2015 May;479-480:379-92. doi: 10.1016/j.virol.2015.03.032. Epub 2015 Apr 8.
- 17. Carter NJ¹, Curran MP: Live attenuated influenza vaccine (FluMist®; Fluenz™): a review of its use in the prevention of seasonal influenza in children and adults. *Drugs.* 2011 Aug 20;71(12):1591-622. doi: 10.2165/11206860-000000000-00000.
- 18. Wang CM^{1,2}, Chen SC^{1,3,4}, Chen KT^{5,6,7}: **Current status of rotavirus vaccines.** *World J Pediatr.* 2015 Nov;11(4):300-8. doi: 10.1007/s12519-015-0038-y. Epub 2015 Oct 11.
- 19. Mähl P¹, et al.: Twenty year experience of the oral rabies vaccine SAG2 in wildlife: a global review. Vet Res. 2014 Aug 10;45:77. doi: 10.1186/s13567-014-0077-8.
- 20. Sánchez-Sampedro L¹, et al.: **The evolution of poxvirus vaccines.** *Viruses.* 2015 Apr 7;7(4):1726-803. doi: 10.3390/v7041726.
- 21. Date KA¹, et al.: **Typhoid fever vaccination strategies.** *Vaccine.* 2015 Jun 19;33 Suppl 3:C55-61. doi: 10.1016/j.vaccine.2015.04.028. Epub 2015 Apr 19.
- 22. Wakefield AJ¹, et al.: **Ileal-lymphoid-nodular hyperplasia, non-specific colitis, and pervasive developmental disorder in children.** *Lancet.* 1998 Feb 28;351(9103):637-41.
- 23. Madsen KM¹, et al.: **A population-based study of measles, mumps, and rubella vaccination and autism.** *N Engl J Med.* 2002 Nov 7;347(19):1477-82.
- 24. Brian Deer (Sunday Times): Andrew Wakefield investigated: part 1 of 3 (http://briandeer.com/mmr-lancet.htm)

References 3.

- 25. Brian Deer (Sunday Times): **Fitness of practise panel hearing 28 January 2010** (by GMC, PDF-ben) (http://briandeer.com/solved/gmc-charge-sheet.pdf)
- 26. Godlee F, Smith J, Marcovitch H: **Wakefield's article linking MMR vaccine and autism was fraudulent.** *BMJ.* 2011 Jan 5;342:c7452. doi: 10.1136/bmj.c7452.
- 27. No authors listed: **Retraction--Ileal-lymphoid-nodular hyperplasia, non-specific colitis, and pervasive developmental disorder in children.** *Lancet.* 2010 Feb 6;375(9713):445. doi: 10.1016/S0140-6736(10)60175-4.
- 28. The Guardian: **The medical establishment shielded Andrew Wakefield from fraud claims** (http://www.theguardian.com/science/blog/2011/jan/12/andrew-wakefield-fraud-mmr-autism)
- 29. Flaherty DK¹: The vaccine-autism connection: a public health crisis caused by unethical medical practices and fraudulent science. *Ann Pharmacother.* 2011 Oct;45(10):1302-4. doi: 10.1345/aph.1Q318. Epub 2011 Sep 13.
- 30. Burns CC¹, et al.: **Vaccine-derived polioviruses.** *J Infect Dis.* 2014 Nov 1;210 Suppl 1:S283-93. doi: 10.1093/infdis/jiu295.
- 31. WHO: What is vaccine-derived polio? (http://www.who.int/features/qa/64/en/)
- 32. Babjuk M¹, et al.: **EAU guidelines on non-muscle-invasive urothelial carcinoma of the bladder: update 2013.** *Eur Urol.* 2013 Oct;64(4):639-53. doi: 10.1016/j.eururo.2013.06.003. Epub 2013 Jun 12.
- 33. Colditz GA¹, et al.: **Efficacy of BCG vaccine in the prevention of tuberculosis. Meta-analysis of the published literature.** *JAMA*. 1994 Mar 2;271(9):698-702.
- 34. Fine PE¹: Variation in protection by BCG: implications of and for heterologous immunity. Lancet. 1995 Nov 18;346(8986):1339-45.
- 35. Roy A¹, et al.: **Effect of BCG vaccination against Mycobacterium tuberculosis infection in children: systematic review and meta-analysis.** *BMJ.* 2014 Aug 5;349:g4643. doi: 10.1136/bmj.g4643.
- 36. WHO: **BCG position paper 2004** (PDF-ben, http://www.who.int/immunization/wer7904BCG_Jan04_position_paper.pdf)

References 4.

- 37. Setia MS¹, et al.: **The role of BCG in prevention of leprosy: a meta-analysis.** *Lancet Infect Dis.* 2006 Mar;6(3):162-70.
- 38. WHO: Inactivated polio vaccine (IPV) (http://www.who.int/biologicals/areas/vaccines/polio/ipv/en/)
- 39. Dhillon S¹, Keam SJ: **DTaP-IPV/Hib vaccine (Pentacel).** *Paediatr Drugs.* 2008;10(6):405-16. doi: 10.2165/0148581-200810060-00008.
- 40. WHO: Influenza (Seasonal) (http://www.who.int/mediacentre/factsheets/fs211/en/)
- 41. McAleer WJ, et al.: **Human hepatitis B vaccine from recombinant yeast.** *Nature.* 1984 Jan 12-18;307(5947):178-80.
- 42. Dhillon S¹: **DTPa-HBV-IPV/Hib Vaccine (Infanrix hexa): A Review of its Use as Primary and Booster Vaccination.** *Drugs.* 2010 May 28;70(8):1021-58. doi: 10.2165/11204830-000000000-00000.
- 43. McCormack PL¹: **DTaP-IPV-Hep B-Hib vaccine (Hexaxim®)**: a review of its use in primary and booster vaccination. *Paediatr Drugs*. 2013 Feb;15(1):59-70. doi: 10.1007/s40272-013-0007-7.
- 44. ÁNTSZ: **HPV oltás** (https://www.antsz.hu/hpv)
- 45. Handler NS¹, et al.: **Human papillomavirus vaccine trials and tribulations: Vaccine efficacy.** *J Am Acad Dermatol.* 2015 Nov;73(5):759-67. doi: 10.1016/j.jaad.2015.05.041.
- 46. De Vuyst H¹, et al.: **Prevalence and type distribution of human papillomavirus in carcinoma and intraepithelial neoplasia of the vulva, vagina and anus: a meta-analysis.** *Int J Cancer.* 2009 Apr 1;124(7):1626-36. doi: 10.1002/ijc.24116.
- 47. WHO: Human papillomavirus (HPV) (http://www.who.int/immunization/diseases/hpv/en/)
- 48. Mond JJ¹, Kokai-Kun JF: **The multifunctional role of antibodies in the protective response to bacterial T cell-independent antigens.** *Curr Top Microbiol Immunol.* 2008;319:17-40.

References 5.

- 49. RTS,S Clinical Trials Partnership: Efficacy and safety of RTS,S/AS01 malaria vaccine with or without a booster dose in infants and children in Africa: final results of a phase 3, individually randomised, controlled trial.

 Lancet. 2015 Jul 4;386(9988):31-45. doi: 10.1016/S0140-6736(15)60721-8. Epub 2015 Apr 23.
- 50. Henao-Restrepo AM¹, et al.: Efficacy and effectiveness of an rVSV-vectored vaccine expressing Ebola surface glycoprotein: interim results from the Guinea ring vaccination cluster-randomised trial. *Lancet*. 2015 Aug 29;386(9996):857-66. doi: 10.1016/S0140-6736(15)61117-5. Epub 2015 Aug 3.
- 51. WHO: **Seminar in 2006** (PDF-ben www.who.int/global_health_histories/seminars/presentation07.pdf)
- 52. WHO: **Life expectancy** (http://www.who.int/gho/mortality_burden_disease/life_tables/situation_trends_text/en/)
- 53. WHO: **Smallpox** (http://www.who.int/biologicals/vaccines/smallpox/en/)
- 54. CDC: Measles Cases and Outbreaks (http://www.cdc.gov/measles/cases-outbreaks.html)
- 55. Time: First Case of Diphtheria in Spain Since 1986 After Parents Shun Vaccination (http://time.com/3908566/spain-diphtheria-infection-disease-disease-vaccination-infection-anti-vaxxer/)
- 56. BBC: Children paralysed in Ukraine polio outbreak (http://www.bbc.com/news/health-34130620)
- 57. WHO: Immunization coverage (http://www.who.int/mediacentre/factsheets/fs378/en/)
- 58. Nobelprize.org: **The Nobel Prize in Physiology or Medicine 1901** (http://www.nobelprize.org/nobel_prizes/medicine/laureates/1901/)
- 59. Nobelprize.org: **The Nobel Prize in Physiology or Medicine 1951**(http://www.nobelprize.org/nobel-prizes/medicine/laureates/1951/)
- 60. HPV-related oropharyngeal cancer: a review on burden of the disease and opportunities for prevention and early detection Mary Roz TimbangORCID Icon, Michael W. Sim, Arnaud F. Bewley, D. Gregory Farwell, Avinash Mantravadi & Michael G. Moore